

where a contraction and a contraction Olymphow, with Surfand Int Gunnel Singhan ger ligner and worf wofelgton for chiften in Secondarkoun Olymphow, with Surfand Int Gunnel Sing waybing Raddflood , all Tamaliyou Southbale Olymphon, mit Cury and The Ganned Singhow you waybing Riddly load , all Tamaliyou Infall forment, and the Sull full the found ymonifeller francing Richel and all Samueling new Soundate Infall forment, and the Sull fall a Anif builtouble mu the Suni monut Inful from , and to Salt falles land yrouffle Anudan Anif builtouble 20,000 sp fifinila granging Loufand Sfood actandon Conflored and and mener als motion for finited graninging Loug Geber, sugen alme she find Winf Minguit Sugnah & for be wanging Longhourd for in Galder, my and almed she find i We 1 398 of makingth falls fof algefaftle in Salding Manine find and Sugard mutions Vyneide anlis, 8 yf makingth Infort forward, norme to Full fall a flowed ynwiftle Elflowd f well Inmeeligene Sounders wit worf wefeligtene Hencelrifian Int melakower of

gradery we want and methods . Ugnerne a Olymphone, with Sunghand Ind Ground Simphone god ligned and userf mofsly way bing Hindelford , will Samueligner Soundabal Olywohner, wit Sun Saful former, some In Sali falla for with y might forming hinder " Conflorton the mu He Suni mon Inful former, and 20,000 sp. f. famile Quanging You frid Sport we and and Brief & Gella, and mutan about Soil Guil Winf White Sunfunders P, fifre



THESE STUNNING AND EXCLUSIVE APARTMENTS AND PENTHOUSE ARE SITUATED ON THE BISHOPS AVENUE, A LEAFY AND ILLUSTRIOUS LOCATION WHICH RUNS NORTH FROM HAMPSTEAD HEATH. THESE BRIGHT AND SPACIOUS HOMES INCLUDE A SECURE UNDERGROUND CAR PARK, CONCIERGE, POOL AND GYM, AND SIT WITHIN BEAUTIFULLY LANDSCAPED GATED GROUNDS.



EXQUISITE APARTMENTS WITH ILLUSTRIOUS NEIGHBOURS

Ŵ

The Eliot's location marries privacy and exclusivity with the 790-acre wilderness of neighbouring Hampstead Heath. The delights of London's largest ancient parkland are only moments away, and the prestigious Kenwood House sits at the entrance to the heath. Designed by the famous 18th-century Scottish architect, Robert Adam, and surrounded by lush landscaped gardens created by Sir Humphrey Repton, Kenwood is one of London's hidden gems. With awe-inspiring interiors featuring a world-class art collection, from Rembrandt to Turner, Gainsborough to Vermeer, Kenwood is a very welcome neighbour.

> The Bishops Avenue is named after Arthur Winnington-Ingram, who as Bishop of London until 1939, owned much of the local area and is commemorated in many of the street names.

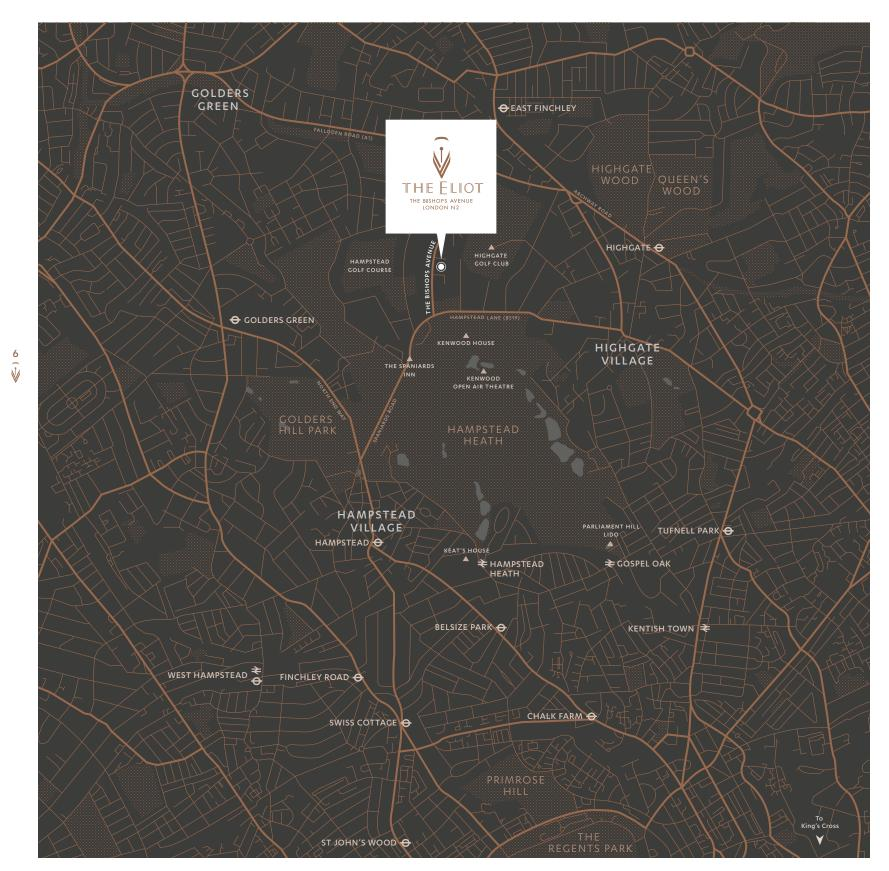
HAMPSTEAD AND HIGHGATE

Hampstead Heath sits between two of London's most charming villages, Highgate and Hampstead village.
The Eliot enjoys the proximity and benefits of both.
Highgate Village is on the apartments' doorstep and with its hill-top location it enjoys panoramic views over the city, whilst Hampstead village is just across the heath.
Both villages are wonderfully atmospheric with fashion boutiques, antique shops and a renowned café culture.

> Highgate got its name from the Bishop of London's hunting grounds, which were nicknamed 'the gate in the hedge', as there was a high, deer-proof hedge surrounding the estate.









TRAVEL TIMES*

Euston

King's Cros Internation

Oxford Str

Bank

Waterloo

Bond Stree

Knightsbri

Paddingto Heathrow

Gatwick

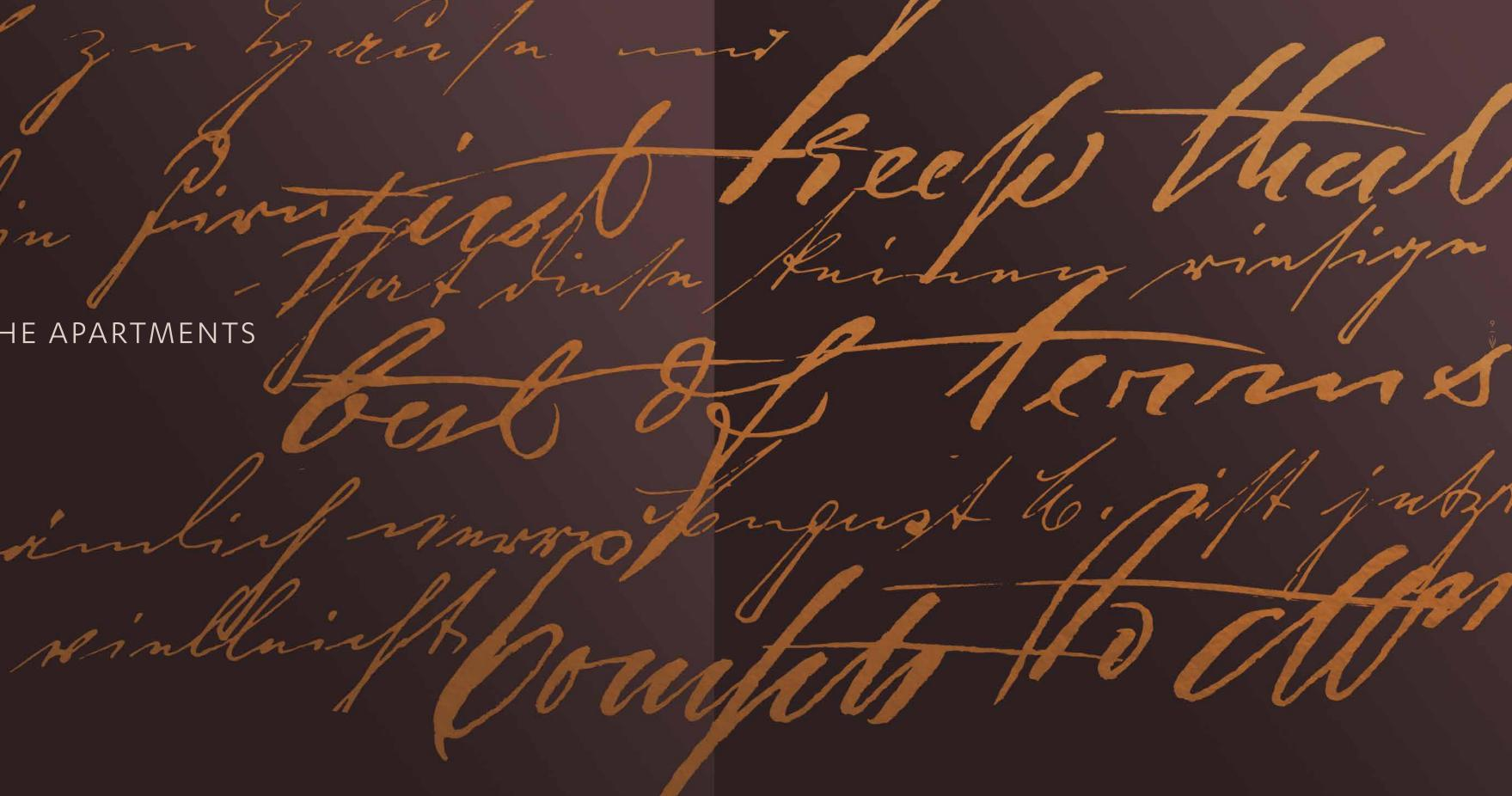
| | 11 mins |
|----------------------|---------|
| ss St Pancras mal | 13 mins |
| reet | 16 mins |
| | 21 mins |
| | 21 mins |
| et | 23 mins |
| idge | 26 mins |
| חכ | 36 mins |
| 1 | 56 mins |
| | 63 mins |



John Keats composed his great "Ode to a Nightingale" in 1819 whilst sitting near Kenwood House and hearing the sound of a nightingale on the heath.

*Fastest journey times are taken from either Golders Green, Highgate or East Finchley underground stations

3m hjæn /n mit




SUMPTUOUS APARTMENTS


These truly sumptuous homes lie within an imposing, elegant and classic façade. Exquisitely landscaped and surrounded by mature trees, the impressive entrance portico is an appropriate welcome to these spacious, contemporary apartments. The interior architects have optimised the natural light, providing bright rooms with large windows and highly considered layouts. This is all complemented by extensive spa and fitness facilities at the lower level with gym, pool, sauna and steam rooms. Finally, the residents can enjoy the personal


attention of both a concierge service and night security.

Sir John Betjeman, the most loved and famous Poet Laureate, was taught English at the local Highgate School by the poet T. S. Eliot.









MAIN RECEPTION LOBBY

High-gloss lacquered front door with Banham ironmongery

Marble floor

LED down-lights and provision for wall lights and feature pendant lighting

Satin lacquered timber veneer internal doors with bronze inset metalwork and bronze ironmongery

Timber veneer joinery coat store with full fitted storage

Marble staircase with feature metalwork balustrade

FAMILY KITCHEN

Spacious open plan kitchen

Bespoke satin lacquered oak kitchen

Polished marble countertop

Integrated under-unit lighting

Concealed extractor hood

Integrated Miele induction hob, dishwasher, fridge freezer, oven, combi microwave/oven, warming drawer appliances

Franke stainless steel under-mounted sink with Franke taps

Wine display fridge

Polished marble border with prime grade stained oak timber flooring

TV with ceiling speakers

Feature coffer ceiling with LED downlights and provision for wall lights and feature pendant lighting

POWDER ROOM

THG bathroom fittings

Polished stone floors, skirting and architrave

Bespoke fitted stone vanity unit

Over basin mirror wall

UTILITY

Integrated separate Neff washing machine & tumble dryer appliances

Franke stainless steel under-mounted sink with Franke taps

Composite stone countertop

Full fitted kitchen units with storage

Franke stainless steel under-mounted sink with Franke taps

RECEPTION ROOM

Double aspect spacious open plan reception room and dining room

Polished marble border with prime grade stained oak timber flooring

Featured built-in display cabinet

Feature coffer ceiling with LED downlights and provision for wall lights and feature pendant lighting

TV with ceiling speakers

Glazed double French doors to exterior terrace/garden

MASTER BEDROOM

Imperial velvet carpet with extra thick underlay

Bespoke fitted hi-gloss lacquered veneer walk-in wardrobes with integrated illumination

TV with ceiling speakers

Feature coffer ceiling with LED down-lights and provision for wall lights and feature pendant lighting

MASTER BATHROOMS

Polished stone floors, walls, bath surrounds and shower, skirting and architrave

Bespoke fitted vanity unit with stone countertop

Over basin mirror wall

Bath with THG deck mounted hand shower and mixer taps

Walk-in shower with frameless glass enclosure

THG rain shower and hand shower

Wall mounted WC & bidet with concealed push button cistern and soft close seat cover

THG bathroom fittings with inset black onyx detail

Polished chrome heated towel rail

Low level lighting

Concealed shaver socket

Heated mirrors

Inset framed mirrors wall

Aqua vision TV

APARTMENT SPECIFICATIOI

BEDROOMS

Imperial velvet carpet with extra thick underlay

Bespoke fitted satin lacquered veneer wardrobes with integrated illumination

Feature coffer ceiling with LED down-lights and provision for wall lights and feature pendant lighting

GUEST BATHROOMS AND SHOWER ROOMS

Polished stone floors, bath and shower surrounds, skirting and architrave

Bespoke fitted stone vanity unit

Over basin mirror wall

Baths with overhead shower VADO deck mounted hand shower and mixer taps

Walk-in shower with frameless glass enclosure

VADO rain shower and hand shower

Wall mounted WC with concealed push button cistern and soft close seat cover

VADO polished chrome sanitary ware fittings

Polished chrome heated towel rail

Low level lighting

Concealed shaver socket

Heated mirrors

Inset framed mirrors wall

TERRACES AND GARDEN

Landscape designed gardens by Bowles & Wyer

External lighting with power and water supply

GARAGE

Secure underground car parking, 2 parking spaces per apartment

Automatic garage door entry

GENERAL

Bespoke satin lacquered veneer internal doors with bronze inset metalwork and bronze ironmongery throughout

Neutral painted palette to walls throughout

LED lighting

Double glazed, hardwood windows and external doors with acoustic and thermal protection

HEATING AND COOLING

Wet under-floor heating throughout with seven day scheduling, manual override and energy saving options

Thimble sensor thermostatic control with integrated iPad control

Bathrooms heated via an electric under-floor heating system with electric heated towel radiators

Energy efficient boilers

iPad controlled concealed comfort cooling (to living/dining room, kitchen/breakfast room and all bedrooms). iPad controlled under floor heating throughout

AUDIO & DATA

Crestron multi-room audio system with speakers throughout

Pre-wired motorised window treatments to all principle rooms

iPad controlled audio visual system

Pre-wired for internet, telephone and multimedia distribution

Satellite, terrestrial TV and telephone sockets to all receptions and bedrooms

All TV sockets Sky HD and 3D enabled (subject to subscriptions)

Crestron lighting control system throughout providing dimmable, scene setting lighting

CAT6 cabling

SECURITY

Video entry system

Intruder alarm – Redcare ready Intruder alarm covered by SSAIB certification

External Multi-Angle CCTV Security Camera

Concierge entrance desk

INSURANCE

The property is covered by a 10 year building insurance against defects in construction

GARDEN FLOOR

Schedule of Areas

| Living/Dining Room | 12.28 x 6.06m | 40'4" x 19'11" |
|------------------------|-------------------|----------------|
| Kitchen/Breakfast Room | 5.65 x 4.81m | 18'6" x 15'9" |
| Master Bedroom | 5.65 x 4.78m | 18'6" x 15'8" |
| Dressing Room | 4.88 x 3.09m | 16'0" x 10'2" |
| Bedroom 2 | 5.65 x 3.72m | 18'6" x 12'2" |
| Bedroom 3 | 6.47 x 4.94m | 21'3" x 16'2" |
| Bedroom 4 / Games Room | 4.21 x 4.16m | 13'10" x 13'8" |
| | | |
| Approximate GIA | 302.8 Sq.т | 3259 Sq.ft |
| | | |
| Lightwell | 30 m ² | $323ft^2$ |
| | | |



GROUND FLOOR

This plan is a reproduction of existing drawings and is for guidance only, it must not be relied upon as a statement of fact. Attention is drawn to the important notice on the last page of the brochure.



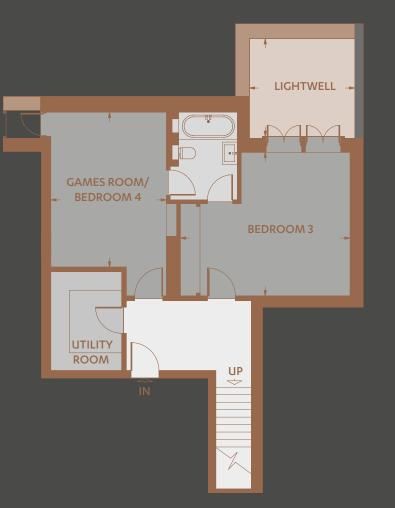


GARDEN FLOOR

GROUND FLOOR

| Schedule o | ofAreas |
|------------|---------|
|------------|---------|

| Living / Dining Room | 12.28 x 6.06m | 40'4" x 19'11" |
|------------------------|---------------|----------------|
| Kitchen/Breakfast Room | 5.65 x 4.81m | 18'6" x 15'9" |
| Master Bedroom | 5.65 x 4.78m | 18'6" x 15'8" |
| Dressing Room | 4.56 x 2.90m | 15'0" x 9'6" |
| Bedroom 2 | 5.65 x 3.72m | 18'6" x 12'2" |
| Bedroom 3 | 5.66 x 4.81m | 18'7" x 15'9" |
| Bedroom 4 / Games Room | 5.19 x 3.88m | 17'10" x 12'9" |
| | | |
| Approximate GIA | 302.8 Sq.m | 3264 Sq.ft |
| | | |
| Lightwell | 3.53m x 3.35m | 11'6" x 11'0" |
| | | |



This plan is a reproduction of existing drawings and is for guidance only, it must not be relied upon as a statement of fact. Attention is drawn to the important notice on the last page of the brochure. APPROXIMATE SCALE 0 1 2 3 4 5 10 Ft 0 1 2 3M





FIRST FLOOR

Schedule of Areas

| Living / Dining Room | 12.25 x 6.06m | 40'2" x 19'11" |
|------------------------|---------------|----------------|
| Kitchen/Breakfast Room | 6.22 x 4.81m | 20'5" x 15'9" |
| Master Bedroom | 5.69 x 4.78m | 18'8" x 15'8" |
| Dressing Room | 4.00 x 2.34m | 13'1" x 7'8" |
| Bedroom 2 | 3.94 x 3.47m | 12'11" x 11'5" |
| Bedroom 3 | 5.06 x 3.50m | 16'7" x 11'6" |
| | | |
| Approximate GIA | 246.5 Sq.m | 2653 Sq.ft |
| | | |
| Balcony | 6.2m x 1.43m | 20'43" x 4'69" |
| | | |

This plan is a reproduction of existing drawings and is for guidance only, it must not be relied upon as a statement of fact. Attention is drawn to the important notice on the last page of the brochure.





FIRST FLOOR

Schedule of Areas

| Living / Dining Room | 12.25 x 6.06m | 40'2" x 19'11" |
|------------------------|---------------|----------------|
| Kitchen/Breakfast Room | 6.22 x 4.81m | 20'5" x 15'9" |
| Master Bedroom | 5.69 x 4.78m | 18'8" x 15'8" |
| Dressing Room | 4.00 x 2.34m | 13'1" x 7'8" |
| Bedroom 2 | 3.94 x 3.47m | 12'11" x 11'5" |
| Bedroom 3 | 5.06 x 3.50m | 16'7" x 11'6" |
| | | |
| Approximate GIA | 246.5 Sq.m | 2653 Sq.ft |
| | | |
| Balcony | 6.2m x 1.43m | 20'43" x 4'69" |
| | | |

DN

This plan is a reproduction of existing drawings and is for guidance only, it must not be relied upon as a statement of fact. Attention is drawn to the important notice on the last page of the brochure. APPROXIMATE SCALE 0 1 2 3 4 5 10 Ft

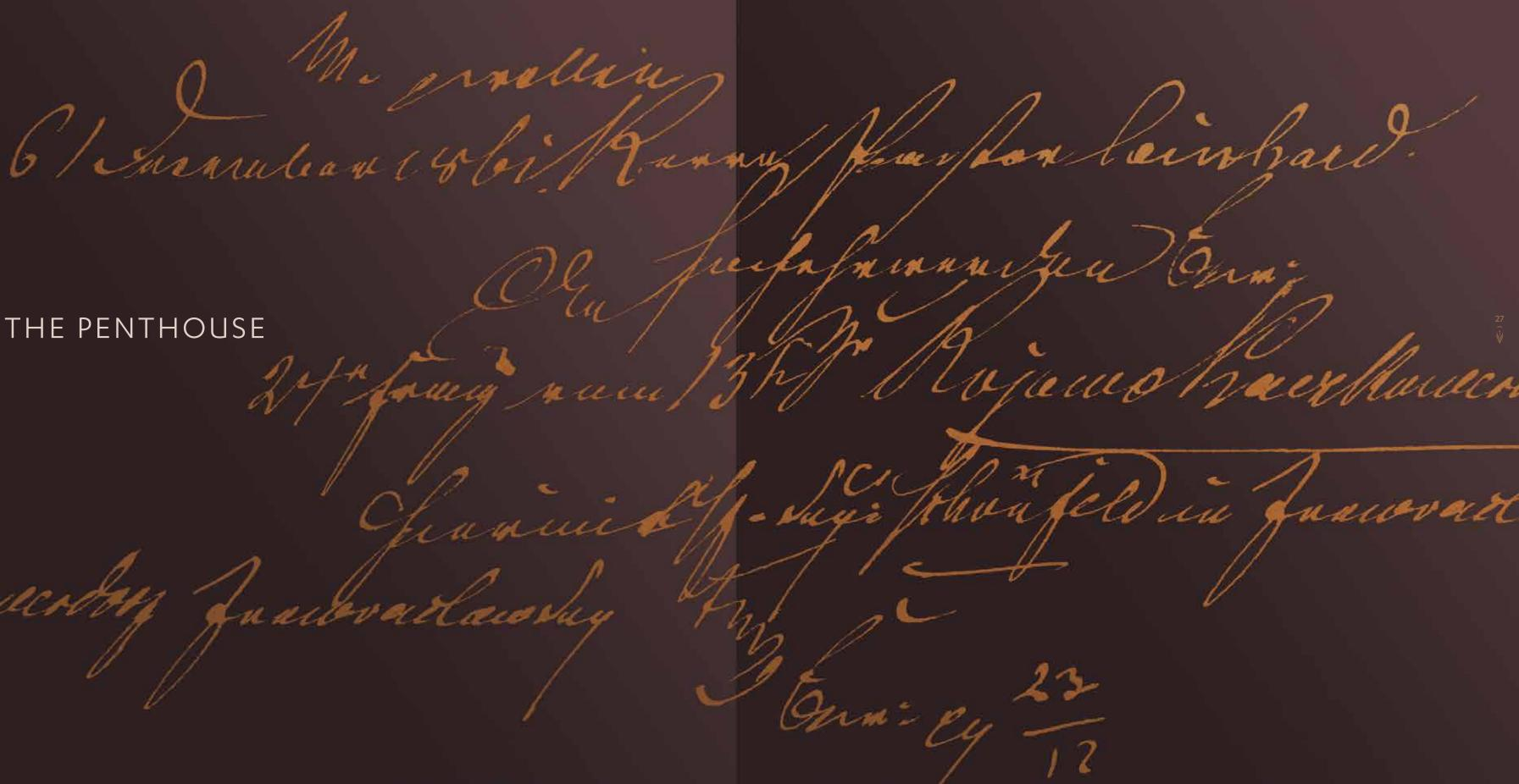





THE PENTHOUSE 21 th for wing

M. mallin


adausty













MAIN RECEPTION LOBBY

High-Gloss lacquered front door with Banham Ironmongery

Polished marble floor

LED down-lights and provision for wall lights and feature pendant lighting

Satin lacquered veneer internal doors with bronze inset metalwork and throughout with bronze ironmongery

Timber veneer joinery coat store with full fitted storage units

Polished marble staircase to roof terrace

FAMILY KITCHEN AND BREAKFAST ROOM

Double aspect spacious open plan kitchen, breakfast and TV room

Bespoke satin lacquered ribbed oak kitchen

Polished marble countertop

Concealed extractor hood

Integrated Miele induction hob, dishwasher, fridge freezer, oven, combi microwave/oven, warming drawer appliances

Franke stainless steel under-mounted sink with Franke taps

Wine display fridge

Polished marble border with Prime grade stained oak timber flooring

TV with ceiling speakers

Feature coffer ceiling with LED downlights and provision for wall lights and feature pendant lighting

POWDER ROOM

THG bathroom fittings with inset black onyx detail

Polished stone floors, skirting and architrave

Bespoke fitted stone vanity unit

Over basin mirror wall

UTILITY

Integrated separate Neff washing machine & tumble dryer appliances

Franke stainless steel under-mounted sink with Franke taps

Composite stone countertop

Full fitted kitchen units with storage

Franke stainless steel under-mounted sink with Franke taps

RECEPTION ROOM

Double aspect spacious open plan reception room and dining room

Polished marble border with prime grade stained oak timber flooring

Featured Built-in display cabinets and media unit with marble fireplace with bio ethanol burner

Feature coffer ceiling with LED downlights and provision for wall lights and feature pendant lighting

TV with ceiling speakers

Terrace with glazed double French doors

MASTER BEDROOM

Imperial velvet carpet with extra thick underlay

Bespoke fitted hi-gloss lacquered veneer walk-in wardrobes with integrated illumination

TV with ceiling speakers

Feature coffer ceiling with LED down-lights and provision for wall lights and feature pendant lighting

MASTER BATHROOMS

Polished stone floors, walls, bath surrounds and shower, skirting and architrave

Bespoke fitted vanity unit with stone countertop

Over basin mirror wall

Bath with THG deck mounted hand shower and mixer taps

Walk-in shower with frameless glass enclosure

TH G rain shower and hand shower

Wall mounted WC & bidet with concealed push button cistern and soft close seat cover

THG bathroom fittings with inset black onyx detail

Polished chrome heated towel rail

Low level lighting

Concealed shaver socket

Heated mirrors

Inset framed mirrors wall

Aqua vision TV

PENTHOUSE

Ŵ

BEDROOMS

Imperial velvet carpet with extra thick underlay

Bespoke fitted satin lacquered Veneer wardrobes with integrated illumination

Feature coffer ceiling with LED down-lights and provision for wall lights and feature pendant lighting

GUEST BATHROOMS AND SHOWER ROOMS

Polished stone floors, bath and shower surrounds, skirting and architrave

Bespoke fitted stone vanity unit

Over basin mirror wall

Baths with overhead shower VADO deck mounted hand shower and mixer taps

Walk-in shower with frameless glass enclosure, VADO rain shower and hand shower

Wall mounted WC with concealed push button cistern and soft close seat cover

VADO polished chrome sanitary ware fittings

Polished chrome heated towel rail

Low level lighting

Concealed shaver socket

Heated mirrors

Inset framed mirrors wall

TERRACES AND GARDEN

Landscape designed gardens by Bowles & Wyer

External lighting with power and water supply

'Jacuzzi' Spa Pool

GARAGE

Secure underground car parking with 2 penthouse spaces

Automatic garage door entry

GENERAL

Bespoke satin lacquered veneer internal doors with bronze inset metalwork and bronze ironmongery throughout

Neutral painted palette to walls throughout

LED lighting

Double glazed, hardwood windows and external doors with acoustic and thermal protection

HEATING AND COOLING

Wet under-floor heating throughout with seven day scheduling, manual override and energy saving options

Thimble sensor thermostatic control with integrated iPad Control

Bathrooms heated via an electric under-floor heating system with electric heated towel radiators

Energy efficient boilers

iPad controlled concealed comfort cooling (to living/dining room, kitchen/breakfast room and all bedrooms)

iPad controlled under floor heating throughout

AUDIO AND DATA

Crestron multi-room audio system with speakers throughout

Pre-wired motorised window treatments to all principle room

iPad controlled audio visual system

Pre-wired for internet, telephone and multimedia distribution

Satellite, terrestrial TV and telephone sockets to all receptions and bedrooms

All TV sockets Sky HD and 3D enabled (subject to subscriptions)

Crestron lighting control system throughout providing dimmable, scene setting lighting

CAT6 cabling

SECURITY

Video entry system

Intruder alarm – Redcare ready Intruder alarm covered by SSAIB certification

External multi-angle CCTV security camera

Concierge entrance desk

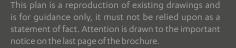
INSURANCE

The property is covered by a 10 year building insurance against defects in construction

THE PENTHOUSE

Schedule of Areas

| Living / Dining Room | 15.00 x 9.25m | 49'2" x 30'4" |
|--|-----------------|----------------|
| Kitchen/Breakfast Room | 9.60 x 9.15m | 31'6" x 30'0" |
| Master Bedroom | 8.44 x 6.69m | 27'8" x 21'11" |
| Dressing Room | 2.56m x 3.28m | 8'40" x 10'76" |
| Wardrobe | 2.19m x 1.69m | 7'19" x 5'54" |
| Bedroom 2 | 8.44 x 6.69m | 27'8" x 21'11" |
| Bedroom 3 | 6.38 x 5.63m | 20'11" x 18'6" |
| Bedroom 4 / Study | 4.71 x 4.44m | 15'5" x 14'7" |
| | | |
| Approximate GIA (Including reduced height area below 1.5m - denoted with dashed line) | 508.7 Sq.m | 5476 Sq.ft |
| | | |
| Balcony | 4.30m x 2.05m | 14'10" x 6'73 |
| Roof Garden | 15.87m x 14.29m | 51'1" x 46'9" |
| | | |





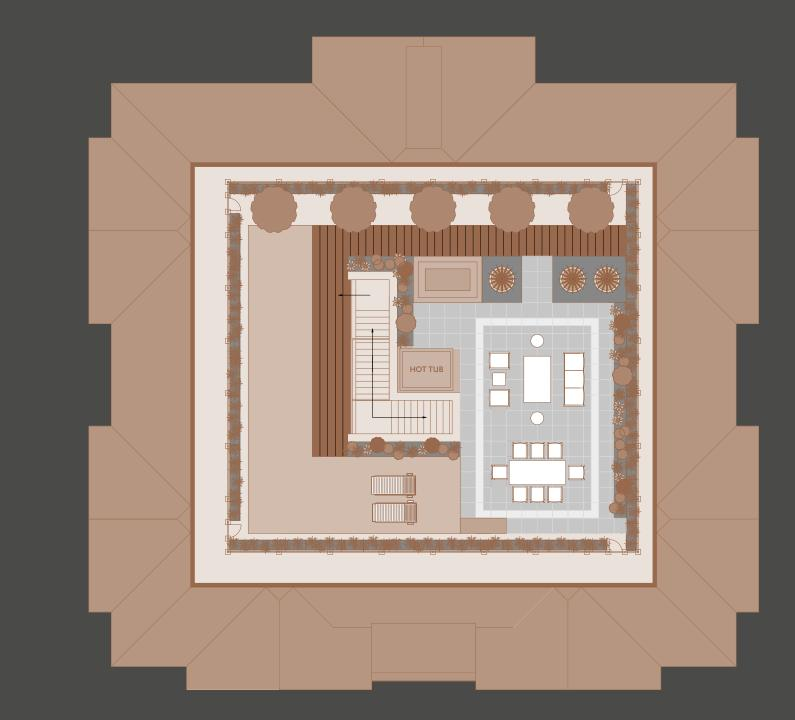
 $\widehat{\mathbb{V}}$



THE PENTHOUSE

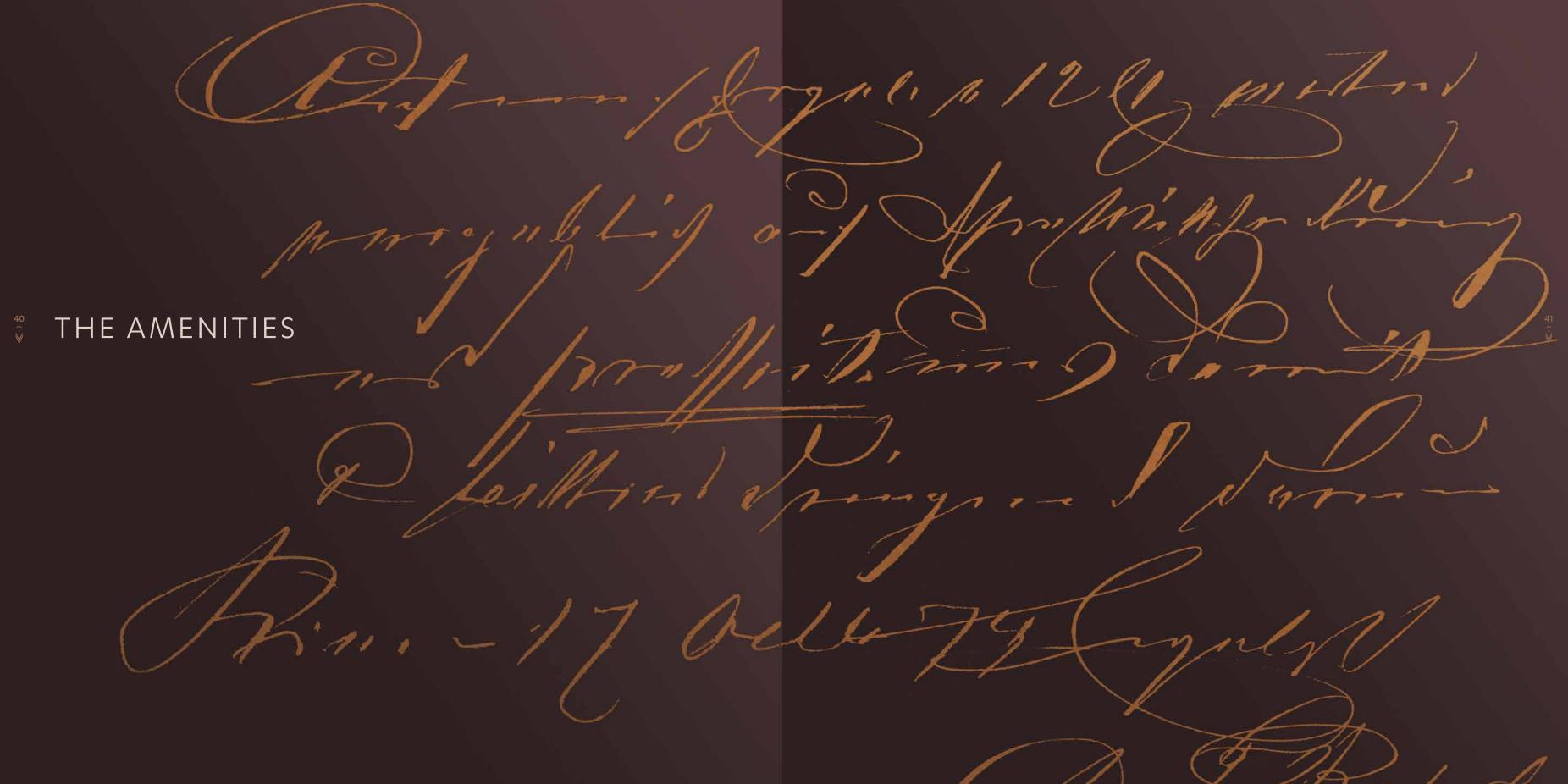
TERRACE

The penthouse enjoys a discrete roof garden with a beautifully detailed and landscaped entertaining and dining area alongside a sun deck and hot tub.



This plan is a reproduction of existing drawings and is for guidance only, it must not be relied upon as a statement of fact. Attention is drawn to the important notice on the last page of the brochure. APPROXIMATE SCALE 0 1 2 3 4 5 10 Ft 0 1 2 3 M








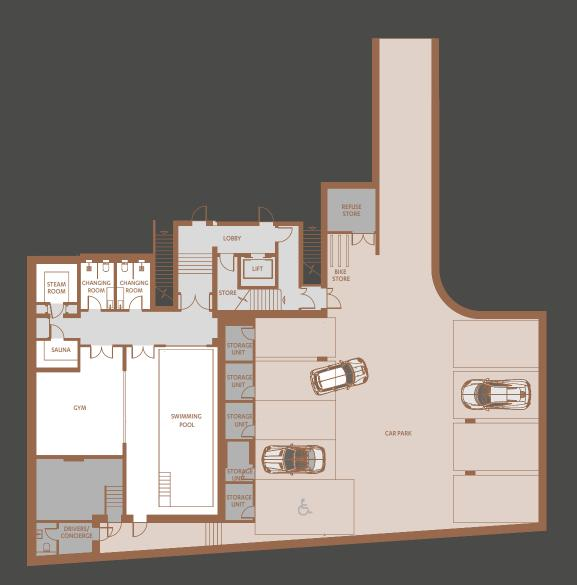
Ŵ THE AMENITIES

The Eliot delivers the essentials to making living here luxurious, safe, easy and healthy. To meet the day-to-day needs of its residents, the Eliot offers a concierge service with night security. There is private secure underground car parking with storage facilities. The residents' gym and spa provides the perfect environment to relax and reenergise. Next to the 10-metre pool is a fully equipped gym, sauna, steam room and changing rooms. The penthouse, with direct lift access, benefits from an expansive roof terrace complete with alfresco dining seating, a hot tub and stunning views across Hampstead Heath and London. In all these essentials, the Eliot is aiming at a level of quality well beyond the expected. Our philosophy is to provide a lifestyle to all residents in a secure and discreet manner.

> 1832 Charles Dickens lived in a house just around the corner from The Bishops Avenue.



THE SPA AND GYM











FIROKA THE PURSUIT OF PERFECTION

roka is a substantial multi-disciplinary real estate oup. The Eliot is being developed by its specialist esidential property division focused on creating exquisite luxury apartments and houses in some of London's most sought after locations. The division embraces each of the principal disciplines necessary to identify opportunities, acquire, plan, design and deliver the very finest homes for its discerning international clients. Considerable attention s paid to researching and understanding the lifestyles and priorities of our customers, informing layouts, specification, resident's services and amenities.

"

Considerable attention is paid to researching and understanding the lifestyles and priorities of our customers

)

The team works collaboratively alongside exceptional exterior and interior architects, leading spa and leisure consultants, landscaping specialists and interior designers in order to optimise space and light and create distinctive places for peerless lifestyles. Each building, its interiors and landscaping is managed by the Group's experienced project managers, who are consistently focused on each and every detail, ensuring the ambition and vision of the designers are delivered to the quality expected of apartments of this calibre.



HEYTHROP PARK – A FIROKA DEVELOPMENT

Poet T. S. Eliot 1888-1965

Sec.

THE R. W. Stat

An wa

-1-1-

John Ser

Ommis

a.c.

and from

comment of

7 312 . Jan 4

VI-1.

Thomas Stearns Eliot was born and lived in St Louis Missouri before attending Harvard University He settled in England in 1914 and took up a job as English teacher at Highgate School, where "This is one moment, one of his alumni But know that was the famous another Shall poet Sir John pierce you with a Betjeman sudden painful joy." It was in T.S. Eliot London that his career as a poet and literary critic blossomed his work was published in

a number of magazines and his first book of poems was published in 1917 immediately establishing him as a leading poet of the avant-garde

See her her

in our town Var

1. Windy and

arrent. april "

1. Manue air - 6 Jan S. In Vine Der. 9mm

Hi Jon Jon 1

her autro

In Charleson

. en historie un Charten allumi dom to mint on

With the publication of The Waste Land in 1922, now considered by many to be the single most influential poetic work of the twentieth century. Eliot's reputation began to grow to almost mythic proportions In 1948 T S Eliot received the Nobel Prize for Literature "for his outstanding. pioneer contribution to present-day poetry" He died in London on January 4, 1965 and was cremated at Golders Green Crematorium

> "LET us go then, you and I, When the evening is spread out against the sky Like a patient etherized upon a table; Let us go, through certain half-deserted streets."

> > Cours Lymullion

Orgagine que las

dourses d'un

Dorine

Housen & Ja Center . I Je temoir mes meilleus laisus du fond du come Son petit for a to rule the struttee the start and Burner dates to ge

Rul Remi

num 22 Juni 1821. ungatunyan allying. June , 7 1 1912 . ing god Disfand Willinguild Care annere tini deman muslia, ma " The Gafand gunnent. at how she purp que alle IT to fing a thirdelas e de la - fuel a Ignay aver for a fole aver la campa das tames, dunque apresent my my fed fifen Les March Bichael Schnepyre, la vi et agon 8. Juli 1857

Extract from 'The Love Song of J. Alfred Frufrock'

Meany

7.S. Enot

CONTACT





glentree

A FIROKA DEVELOPMENT



good freelington But unlaken Olynahow, with Sugarch Sal Grand Sing your Sid Gunned Simplan god magling Ridelflow I, all Sumalizar - In Juli fatta four ymight abandon Conflordoutell Contractile more any more also not wight word for finden Granunging Long inter inverging foreigner office in Ofelda, sight muland selow four . We

where a contraction and a contraction Olymphow, with Surfand Int Gunnel Singhan ger ligner and worf wofelgton for chiften in Secondarkoun Olymphow, with Surfand Int Gunnel Sing waybing Raddflood , all Tamaliyou Southbale Olymphon, mit Cury and The Ganned Singhow you waybing Riddly load , all Tamaliyou Infall forment, and the Sull full the found ymonifeller francing Richel and all Samueling new Soundate Infall forment, and the Sull fall a Anif builtouble mu the Suni monut Inful from , and to Salt falles land yrouffle Anudan Anif builtouble 20,000 sp fifinila granging Loufand Sfood actandon Conflored and and mener als motion for finited graninging Loug Geber, sugen alme she find Winf Minguit Sugnah & for be wanging Longhourd for in Galder, my and almed she find i We 1 398 of makingth falls fof algefaftle in Salding Manine find and Sugard mutions Vyneide anlis, 8 yf makingth Infort forward, norme to Full fall a flowed ynwiftle Elflowd f well Inmeeligene Sounders wit worf wefeligtene Hencelrifian Int melakower of

